



Monthly report for April 2017

Building the Industry & Building Brands from Knowledge











Contents - 1

Click links below and overleaf to visit pages.



Click links to visit pages:	Page
Introduction	<u>5</u>
<u>Overview</u>	<u>6</u>
BMBI Expert Panel	<u>7</u>
Monthly data:	
Monthly BMBI indices, by category	<u>8</u>
Monthly index chart, unadjusted and adjusted for trading day differences	<u>9</u>
April index chart, by category	<u>10</u>
Monthly year-on-year chart, unadjusted and adjusted for trading day differences	<u>11</u>
April year-on-year sales index chart, by category	<u>12</u>
April year-on-year average sales per day index chart, by category	<u>13</u>
April v March sales index chart, by category	<u>14</u>
April v March average sales per day index chart, by category	<u>15</u>
Quarterly data	
Quarterly BMBI indices, by category	<u>16</u>
Quarter 1 index chart, unadjusted and adjusted for trading day differences	<u>17</u>
Quarter 1 index chart, by category	<u>18</u>
Quarterly indices, by categories	<u>19</u>
Quarter 1 year-on-year chart, unadjusted and adjusted for trading day differences	<u>20</u>
Quarter 1 year-on-year sales index chart, by category	<u>21</u>
Quarter 1 year-on-year averages ales per day index chart, by category	<u>22</u>
Quarter 1 v Quarter 4 sales index chart, by category	<u>23</u>
Full Year data:	
Latest 12 months compared with previous 12 months chart, by category	<u>24</u>

Continued over the page...

Click links above and overleaf to visit pages. The 'Contents' link below brings you back to this page.



Contents - 2

Continued. Click links below to visit pages



Click links to visit pages:	Page
Monthly Category Charts:	
<u>Timber & Joinery Products</u>	<u>25</u>
Heavy Building Materials	<u>2</u> 5
Decorating	<u>26</u>
<u>Tools</u>	<u>26</u>
Workwear & Safetywear	<u>27</u>
<u>Ironmongery</u>	<u>27</u>
Landscaping	<u>28</u>
Plumbing, Heating & Electrical	<u>28</u>
Renewables & Water Saving	<u>29</u>
Kitchens & Bathrooms	<u>29</u>
Miscellaneous	<u>30</u>
Services	<u>30</u>
Methodology	<u>31 - 33</u>
Contacts	<u>34</u>

Quarterly reports contain additional analysis, macroeconomic factors and expert comments. Click the images below to read or download the Q1 report.



Introduction



This Builders Merchant Building Index (BMBI) report contains data from GfK's ground-breaking Builders Merchants Panel, which analyses data from over 80% of generalist builders' merchants' sales throughout Great Britain. GfK's Builders Merchant Point of Sale Tracking Data sets a gold standard in reliable market trends. Unlike data from sources based on estimates, or sales from suppliers to the supply chain, this up-to-date data is based on actual sales from merchants to builders and other trades.

BMBI trend data is indexed on the 12 month period July 2014 to June 2015. The monthly series tracks what is happening in the market month by month and includes an in-depth review every quarter. This trend series gives the industry access to far more accurate and comprehensive insights than that available to other construction sectors.

MRA Marketing produces the Builders Merchant Building Index, a brand of the BMF, to communicate to the wider market as the voice of the industry as well as the voice of individual Expert Brands: Crystal Direct, Keylite Roof Windows, Timbmet, Alumasc Water Management Solutions, Hanson Cement, IKO PLC, Keystone Lintels, Knauf Insulation, Encon Insulation, Ibstock, Natural Paving Products and Heatrae Sadia, who provide valuable commentary on market trends and influences.

More data available

This BMBI report provides valuable top-level indices but there's considerably more data available. GfK insights go much deeper and include sales value data. GfK can quantify market values and drill down into contributing categories, tracing product group performance, to focus on aspects that are critical to you.

GfK can also produce robust like-for-like market comparability tailored to the requirements of an individual business. As more merchants join to submit their monthly sales-out data the quality of this information can only become more extensive and rigorous. Merchants or suppliers who are interested in acquiring data or getting involved should contact Ricky Coombes at Ricky.Coombes@gfk.com.

The BMBI website enables you to compare Landscaping trends with Heavy Building Materials, or Kitchens with Timber on our interactive charts.

Download the latest report, read the news or search through comments or blogs at www.bmbi.co.uk. Follow us and the Experts @theBMBI .

Overview

Total sales value down but fewer trading days in April show sales per day are up

Year on year

This month's BMBI report reflects the impact of Easter falling in April this year, resulting in three fewer trading days compared with April 2016. So although total sales this April fell sharply year on year, average sales per day showed the largest annual increase in the 22 months we have been publishing the BMBI report.

Absolute sales in April 2017 were 6.3% lower, with all but two categories selling less. Heavy Building Materials, the largest category, was 6.6% lower, with Workwear & Safetywear (-11.6%) and Plumbing Heating & Electrical (-11.5%) weakest.

However, average sales per day in April were 9.3% higher than in April 2016 and all categories were up. Four did better than merchants generally, including Landscaping (+16.8%) and Ironmongery (+11.1%).

Month on month

With five fewer trading days compared with March 2017, absolute sales in April fell 13.1% and only Landscaping (+6.6%) sold more.

April's average sales per day were 11.1% ahead of March, with Landscaping (+36.2%) strongest. Workwear & Safetywear was weakest (-4.7%) and one of only three categories to sell less per day.

Other periods

The first four months of 2017 were 2.6% ahead of the same period in 2016 (+3.8% adjusted for trading days). The rolling 12 month period, May 2016 to April 2017, was 4.1% ahead of the same period a year earlier, on an identical number of trading days.

Index

April's Builders Merchant Building Index was 106.7. Six categories had indices over 100, headed by Landscaping (138.1). Adjusted for trading days, April's index was 123.0 and all but two categories were above 100

For additional, deeper category insights and benchmarking please contact Ricky Coombes at GfK.

Although total sales this April fell sharply year on year, average sales per day showed the largest annual increase in the 22 months we have been publishing the BMBI report.

The Expert Panel Speaking for their markets



The Builders Merchant Building Index (BMBI) includes a growing panel of industry Experts. In each quarterly report they comment on the market, with a particular focus on the story behind the trends. Experts are leading brands, or brands aspiring to become leaders, who are the voice of their markets.

The Q1 2017 report, which includes commentary from our experts is available here

Meet the Builders Merchant Building Index Experts:

Steve Halford, Group Managing Director, Crystal Direct is BMBI's **Expert for PVCU Windows and** Doors



No.1 for choice . No.1 for colou

Andrew Simpson, National Commercial Director Hanson Cement is BMBI's Expert for Cement and Aggregates •••



Mike Beard, Merchant Development Director, Encon Insulation is BMBI's Expert for Insulation Products - Distribution





John Duffin, Managing Director, Keylite Roof Windows is BMBI's **Expert for Roof Windows**



Andy Williamson, Group Managing, Director IKO PLC is BMBI's Expert for Roofing **Products**





Tony France, Sales Director, Ibstock is BMBI's Expert for Bricks





Nigel Cox, Managing Director, Timbmet is BMBI's Expert for **Timber & Panel Products**



Derrick McFarland, Managing Director, Keystone Lintels is BMBI's Expert for Steel Lintels





Paul Rivett, Managing Director, Heatrae Sadia is BMBI's Expert for Water Heating





Steve Durdant-Hollamby, Managing Director, AWMS is BMBI's Expert for Civils, Metal Rainwater & Drainage





John Sinfield, Managing Director, Knauf Insulation is BMBI's Expert for Mineral Wool Insulation





Malcolm Gough, Group Sales & Marketing Director, Natural Paving Products is BMBI's Expert for Natural Stone, Vitrified Paving & Artificial Grass



Monthly: Index and Categories April 2016* – April 2017

Builders Merchant Building Index

(Indexed on monthly average, July 2014 - June 2015)

		2016					2017							
VALUE EX VAT £	Index	Apr	May	Jun	Jul	Aug	Sep	Oct	Nov	Dec	Jan	Feb	Mar	Apr
Total Builders Merchants	100	113.6	111.4	115.7	111.1	113.7	113.8	112.3	113.6	77.1	94.7	100.5	122.8	106.7
Timber & Joinery Products	100	108.9	106.0	112.1	107.8	112.2	113.3	112.8	113.7	76.1	99.1	100.9	121.2	102.9
Heavy Building Materials	100	114.3	111.7	116.2	111.9	114.4	114.6	113.4	114.1	77.0	94.0	100.1	123.0	106.9
Decorating	100	107.5	105.4	108.1	107.8	112.5	109.8	108.3	110.4	76.3	92.8	97.0	115.6	98.8
Tools	100	106.9	99.8	104.0	101.5	102.4	104.6	106.5	111.3	74.8	97.6	101.7	120.7	97.2
Workwear & Safetywear	100	96.3	96.5	107.6	98.5	98.6	101.0	110.9	133.2	72.6	109.5	102.7	114.1	85.1
Ironmongery	100	112.8	110.9	112.8	111.0	115.8	119.8	118.0	119.9	84.6	107.5	109.4	129.2	107.5
Landscaping	100	137.7	144.2	144.7	132.0	129.2	119.9	110.2	97.2	62.4	71.0	87.7	129.5	138.1
Plumbing, Heating & Electrical	100	110.8	101.4	103.3	100.5	103.6	111.7	116.0	132.4	94.0	114.9	116.1	128.7	98.3
Renewables & Water Saving	100	67.1	64.8	75.5	63.7	63.1	72.8	61.2	73.4	42.4	68.1	76.2	90.3	68.2
Kitchens & Bathrooms	100	106.7	98.0	107.6	101.7	105.3	111.4	109.4	121.7	83.8	98.1	110.2	123.6	99.3
Miscellaneous	100	113.1	107.4	113.3	115.3	114.5	115.7	113.6	122.2	92.6	113.2	108.8	124.4	103.4
Services	100	111.3	116.7	116.1	115.5	115.2	111.1	108.3	107.1	81.3	87.8	95.0	115.0	100.6

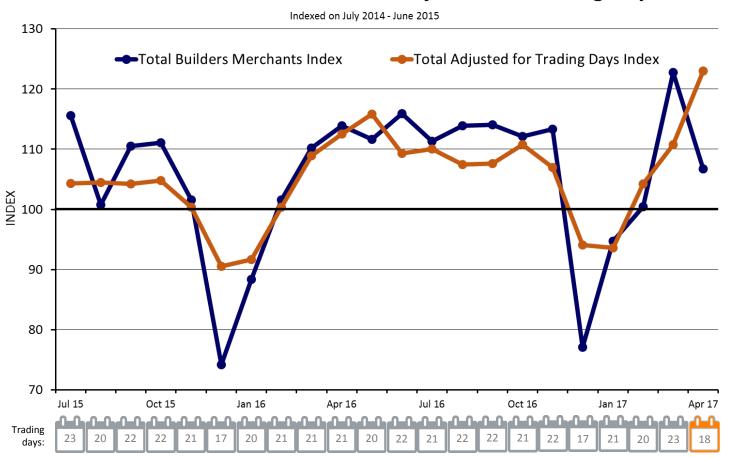
^{*}Click the web link below to see the complete series of indices from July 2015.



Monthly: Index Adjusted and unadjusted for trading days



Total Builders Merchants Index v Total Adjusted for Trading Days Index

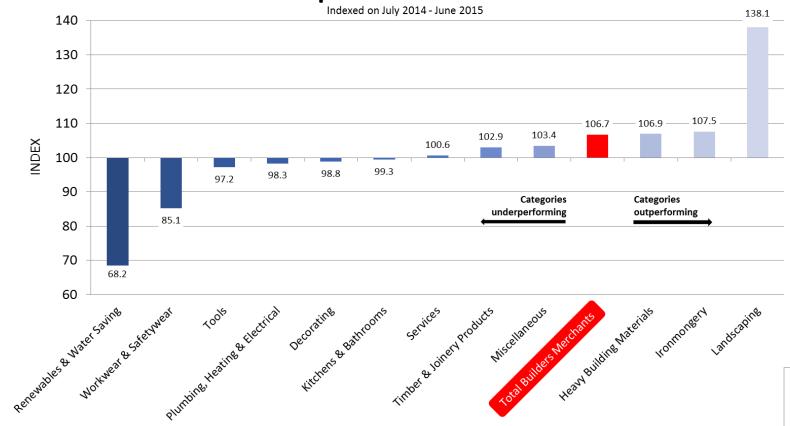




Monthly: Index and Categories April 2017 index





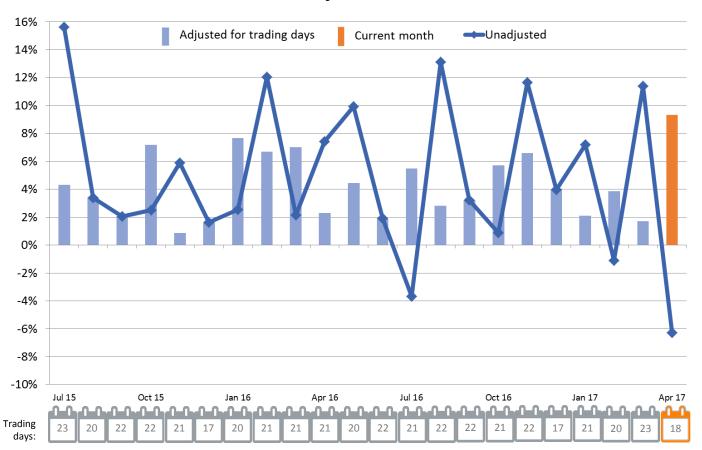




Monthly: Sales Indices Adjusted and unadjusted for trading days



Monthly: Year on Year

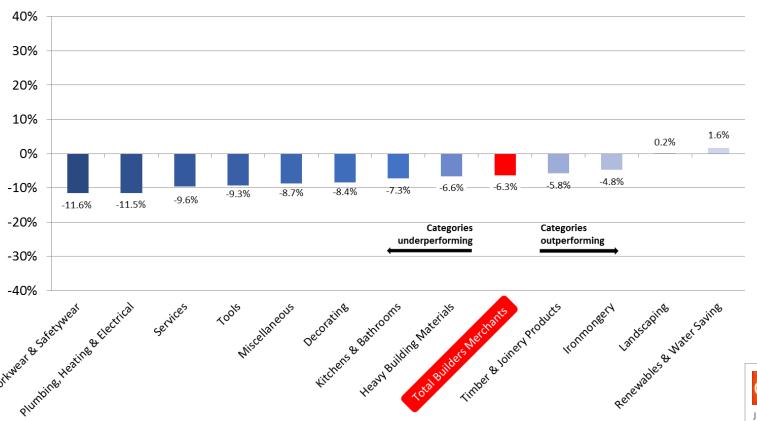




Monthly: this year v last year April 2017 sales indices



April 2017 index v April 2016 index

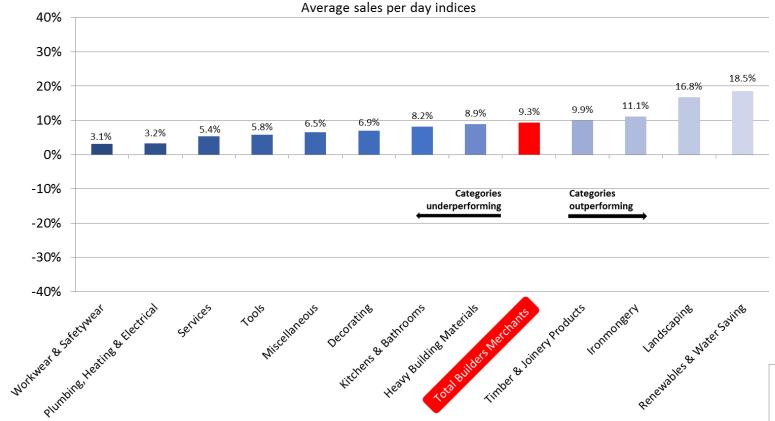




Monthly: this year v last year April 2017 average sales per day indices



April 2017 index v April 2016 index

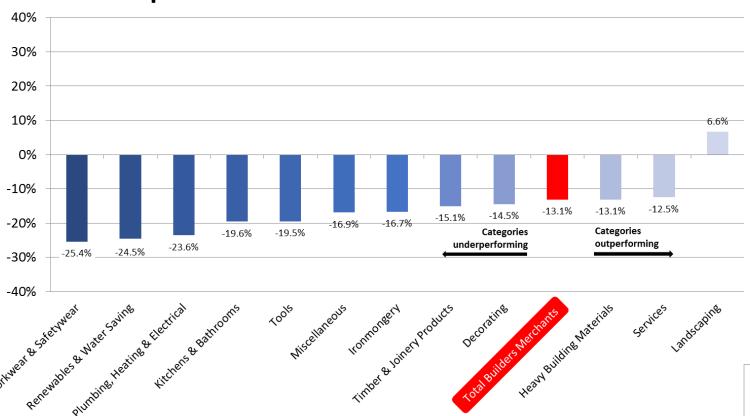




Monthly: this month v last month April 2017 sales indices



April 2017 index v March 2017 index

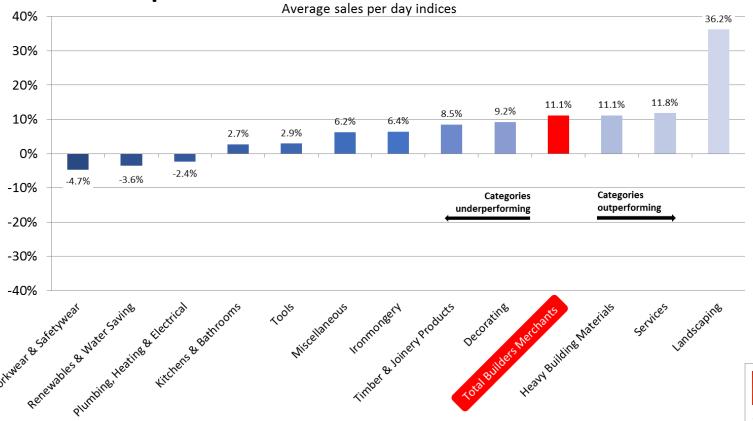




Monthly: this month v last month April 2017 average sales per day indices



April 2017 index v March 2017 index





Quarterly: Index and Categories Quarter 1 2016* to Quarter 1 2017



(Indexed on July 2014 to June 2015)

VALUE EX VAT £	Index	Q1, 2016	Q2, 2016	Q3, 2016	Q4, 2016	Q1, 2017
Total Builders Merchants	100	99.8	113.6	112.9	100.9	106.0
Timber & Joinery Products	100	100.0	109.0	111.1	100.7	107.1
Heavy Building Materials	100	99.3	114.1	113.6	101.4	105.7
Decorating	100	99.6	107.0	110.0	98.2	101.8
Tools	100	97.8	103.5	102.8	97.3	106.7
Workwear & Safetywear	100	108.2	100.1	99.4	105.5	108.8
Ironmongery	100	107.5	112.2	115.5	107.4	115.3
Landscaping	100	89.9	142.2	127.0	89.8	96.1
Plumbing, Heating & Electrical	100	112.0	105.2	105.3	113.9	119.9
Renewables & Water Saving	100	74.1	69.1	66.5	59.0	78.2
Kitchens & Bathrooms	100	103.7	104.1	106.1	104.7	110.6
Miscellaneous	100	108.1	111.3	115.1	109.4	115.5
Services	100	101.0	114.7	113.9	98.9	99.3

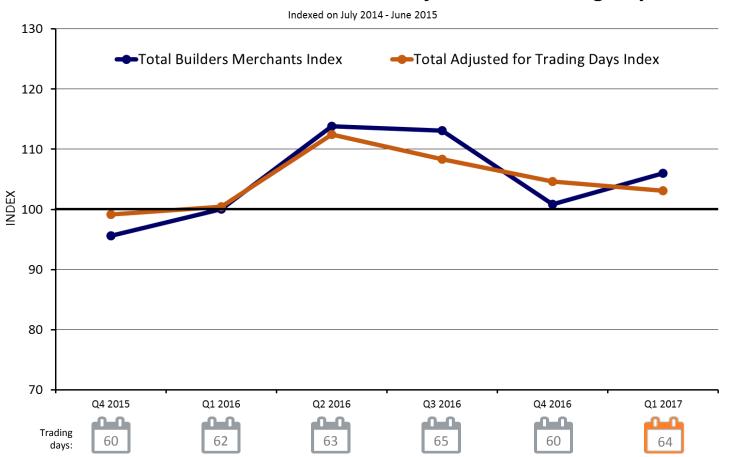
^{*}Click the web link below to see the complete series of quarterly indices from September 2015.



Quarterly: Index Adjusted and unadjusted for trading days



Total Builders Merchants Index v Total Adjusted for Trading Days Index

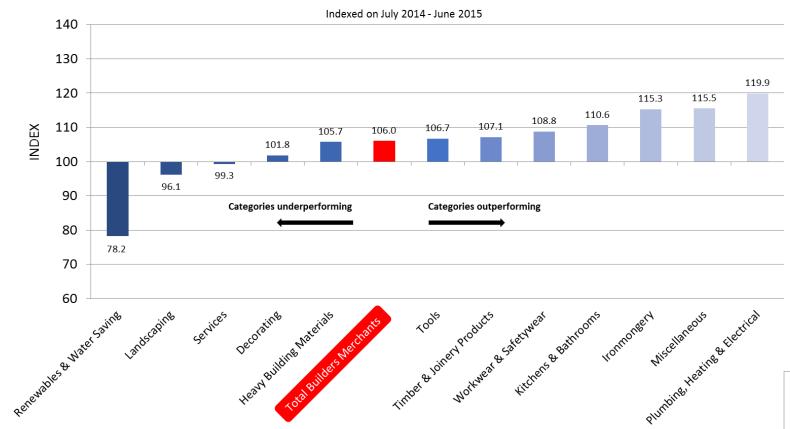




Quarterly: Index and Categories Q1 2017 index



Quarter 1 2017



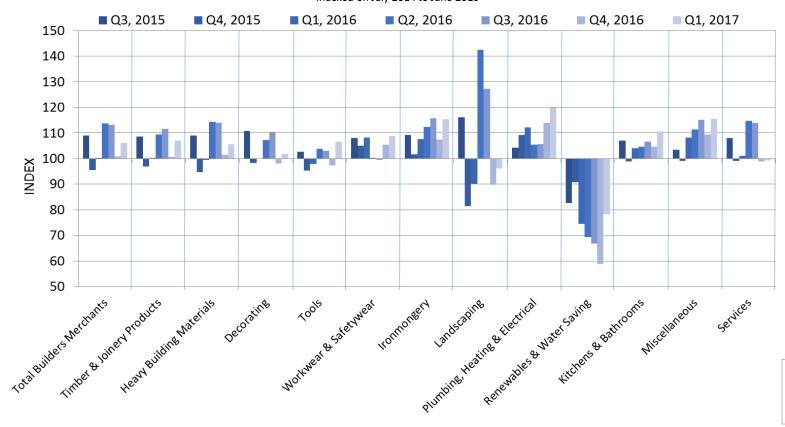


Quarterly: Index and Categories



Quarterly indices

Quarterly Indices Indexed on July 2014 to June 2015



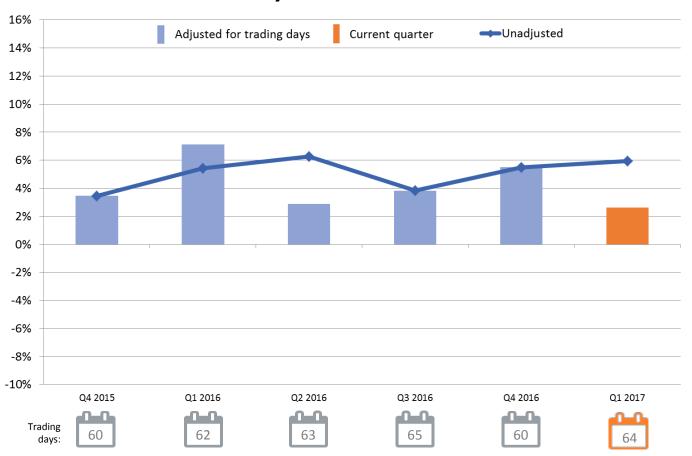
@theBMBI



Quarterly: Sales Indices Adjusted and unadjusted for trading days



Quarterly Indices: Year on Year



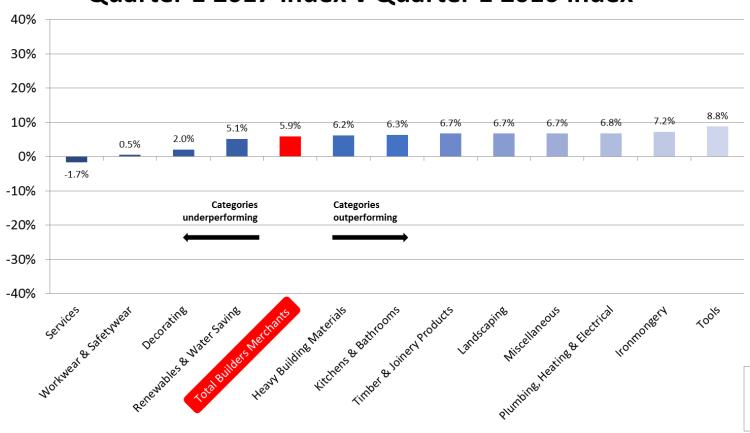


Quarterly: This Year v Last Year

Q1 2017 sales indices



Quarter 1 2017 index v Quarter 1 2016 index

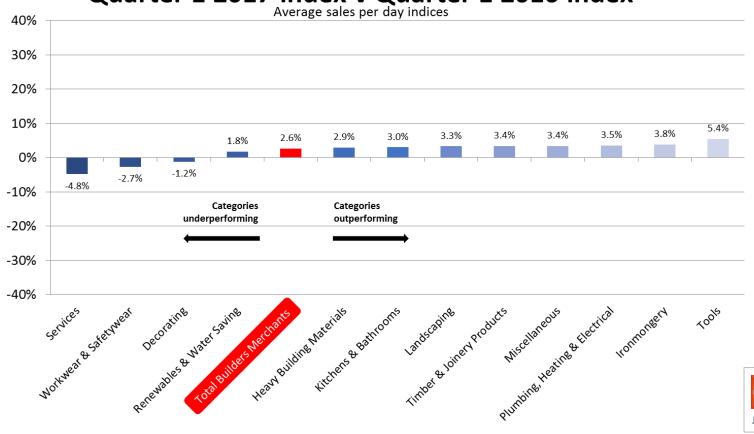




Quarterly: This Year v Last Year Q1 2017 average sales per day indices



Quarter 1 2017 index v Quarter 1 2016 index Average sales per day indices

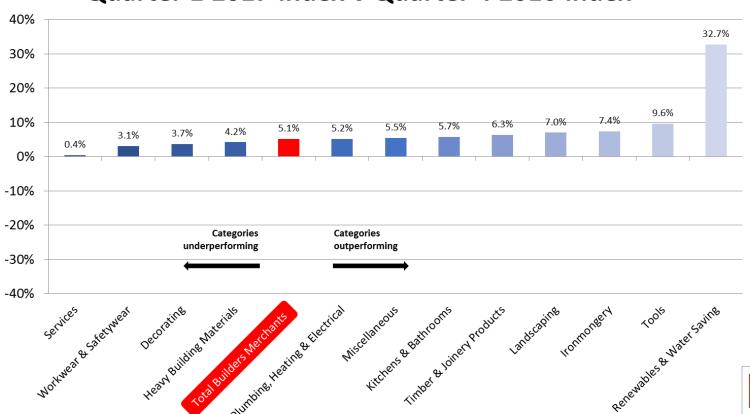




Quarterly: Quarter on Quarter Q1 2017 sales indices



Quarter 1 2017 index v Quarter 4 2016 index



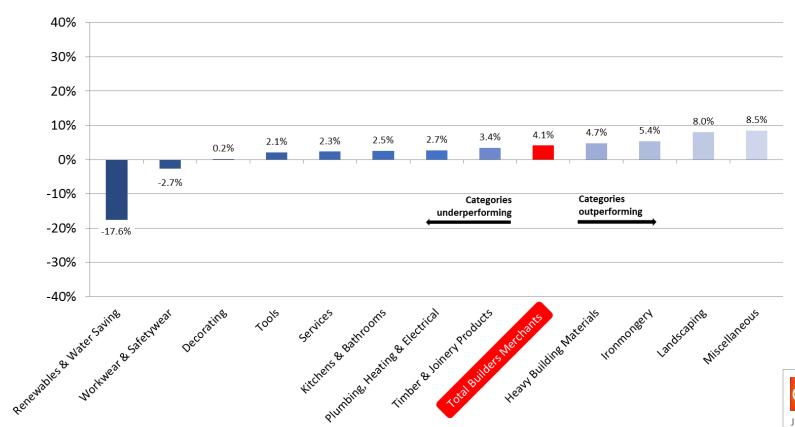


Last 12 Months: Year on Year

Rolling 12 months sales indices



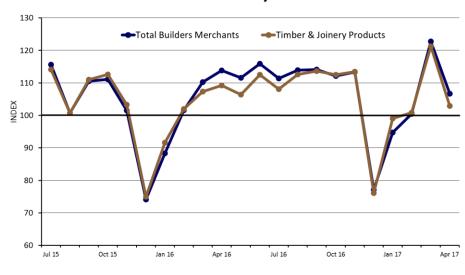
12 months May 16 to Apr 17 v 12 months May 15 to Apr 16



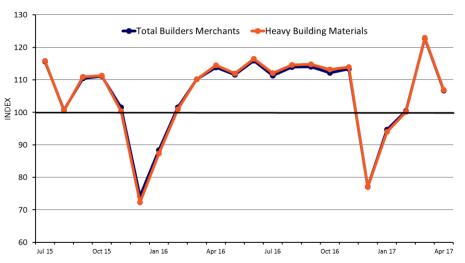




Timber & Joinery Products



Heavy Building Materials

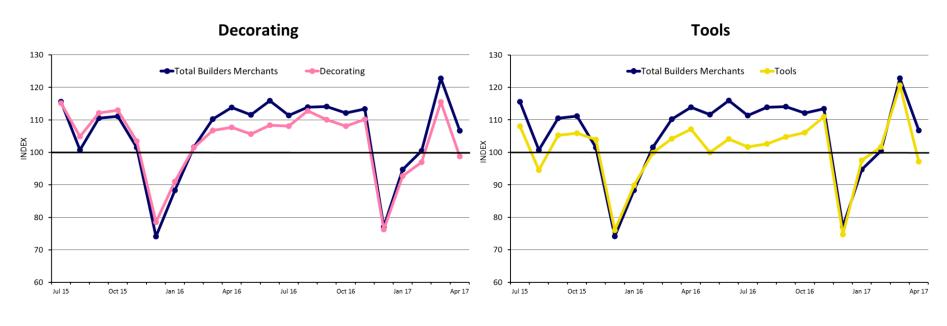


Indexed on July 2014 - June 2015

Indexed on July 2014 - June 2015







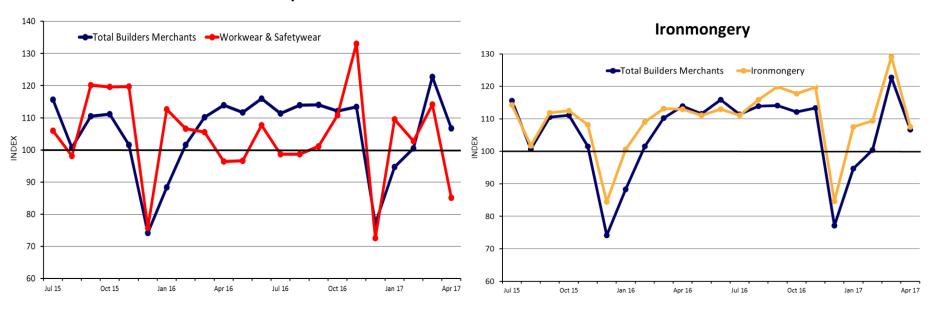
Indexed on July 2014 - June 2015

Indexed on July 2014 – June 2015





Workwear & Safetywear



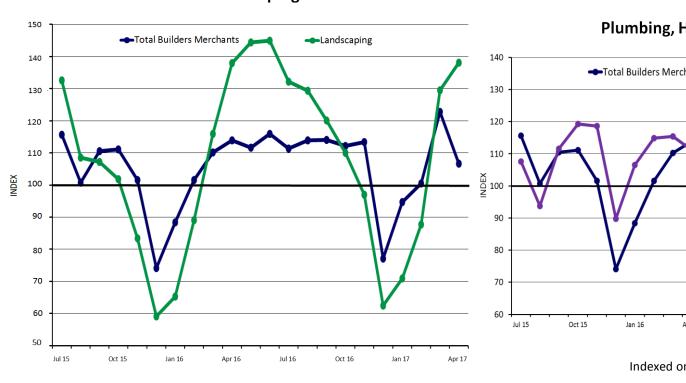
Indexed on July 2014 - June 2015

Indexed on July 2014 – June 2015

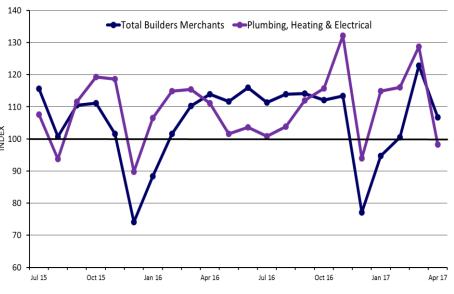




Landscaping



Plumbing, Heating & Electrical



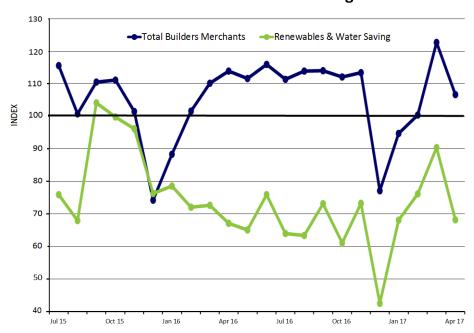
Indexed on July 2014 – June 2015

Indexed on July 2014 – June 2015



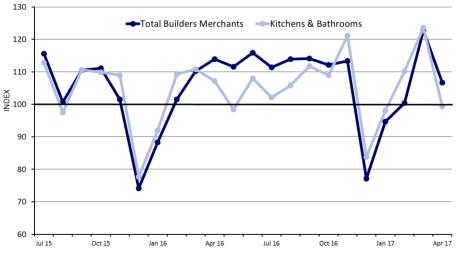


Renewables & Water Saving



Indexed on July 2014 – June 2015

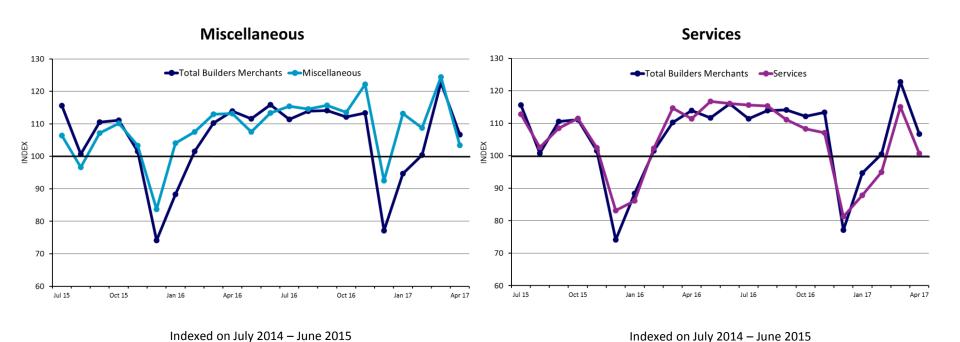
Kitchens & Bathrooms



Indexed on July 2014 – June 2015

Source: GfK's
Builders Merchants
Total Category Report
July 2015 to April 2017



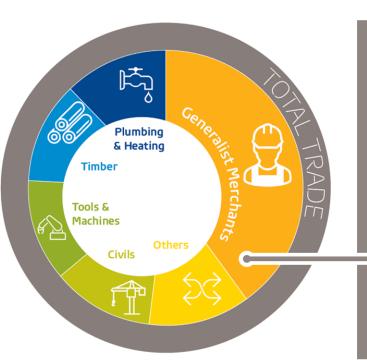


Source: GfK's
Builders Merchants
Total Category Report
July 2015 to April 2017

GfK's Panel Generalist Builders Merchant Panel (GBM's)

GFK

The Multiple Generalist Builders Merchants Channel



Generalist Builders Merchants

Builder Merchants handle an extended range of building materials and components (e.g. doors, windows, interior furnishing materials, insulation materials, tiles, cement, mortar, adhesives, sealants, nails, hardware products, pipes, ironware, paint) and generate their turnover with professional end users.

Multiple merchants are those defined as having more than 3 outlets or a turnover of greater than £3m p.a.

Examples include:





















© GfK

GfK Insights Methodology









Define sample requirements applying statistical methods

GfK Insights Methodology







GfK collect live sales-out data from our panel of merchant partners.

We add value to that data through the application of each sold product's unique technical features. We compare like-for-like products and categories from like-for-like merchants and aggregate this within our reports.

Our international methodology is based on robust scientific principles and delivers continuous, reliable information that can be applied to your business requirements.

GfK's Product Categories

Reports cover category headline values & in-depth, brand-level insights

GFK

Headline values available

Timber & Joinery Products

Timber
Sheet Materials
Cladding
Flooring & Flooring Accessories
Mouldings
Stairs & Stairparts
Window & Frames

Heavy Building Materials

Doors/Door Frames

Bricks Blocks & Damp Proofing
Drainage/Civils/Guttering
Lintels
Cement/Aggregate/Cement Accs
Concrete Mix/Products
Plasters Plasterboards And Accessories
Roofing Products
Insulation

Cement Mixers/Mixing Buckets Products Builders Metalwork

Other Heavy Building Equipment/Material

Decorating Paint/Woodcare

Paint Brushes Rollers & Pads Adhesives/Sealants/Fillers Tiles And Tiling Accessories Decoration Preparation & Decorating Sundries Wall Coverings

Tools

Hand Tools Power Tools Power Tool Accessories Ladders & Access Equipment

Workwear And Safetywear

Clothing Safety Equipment

Ironmongery

Fixings And Fastenings Security Other Ironmongery

Landscaping

Garden Walling/Paving
Driveways/Block Paving/Kerbs
Decorative Aggregates
Fencing And Gates
Decking
Other Gardening Equipment

Plumbing Heating & Electrical

Plumbing Equipment
Boilers Tanks & Accessories
Heating Equipment/Water Heaters/Temperature
Control/Air Treatment
Radiators And Accessories
Electrical Equipment
Lighting And Light Bulbs

Renewables And Water Management

Water Saving Renewables & Ventilation

Kitchens & Bathrooms

Bathroom (Including Showering) Fitted Kitchens Major Appliances

Miscellaneous

Cleaning/Domestic/Personal Automotive Glass Other Furniture & Shelving Other Misc

Services

Toolhire / Hire Services Other Services





In-depth product group reporting

Monthly sales values, volumes, pricing analysis & distribution facts available by brand and key product features.

For insights on your product group please contact Pete Church at GfK (pete.church@gfk.com).

Available categories:

Heavyside

Bricks Insulation

Lightside

Emulsion Paints (incl. Masonry & Base)

Trim Paints

Primers/Undercoats

Woodcare

Adhesives

Adilesive

Sealants

Fillers/PU Foam

Tile Fixing (Adhesives/Grout)

Contact Us For further information





Ricky Coombes

Channel Account Manager
ricky.coombes@gfk.com

+44 (0) 7810 633 119



Richard Frankcom

Senior Account Manager (Trade)

+44 (0) 20 7890 9543

richard.frankcom@gfk.com





Ammar Qayyum

BMF Industry Analyst

ammar.qayyum@bmf.org.uk

+44 (0) 2476 854987





Lucia Di Stazio

Managing Director

lucia@mra-marketing.com

+44 (0) 1453 521621



CEO <u>mike@mra-marketing.com</u> +44 (0) 7785 367 716



Tom Rigby

Business Development Manager

tom@mra-marketing.com

+44 (0) 7392 081276



Peter Church

Business Development Manager

pete.church@gfk.com tel +44 (0) 7342 056 050